



5 YEARWARRANTY

Phase Cut Dimmable LED Driver with PWM Output

Features of the: PDV-320 Series



Constant Voltage PWM Output



AC Input Range: 200-240VAC with PFC



Protections:
• Short Circuit

- Over Load
- Over Temperature



Class I Power Supply



IP66 Design For Outdoor Installation



Cooling by Free Air Convection



Factory Fitted Flex and Plug



Compatible with Most Leading and Trailing Edge Dimmers



C€ ⊕ 🛭 🗷 IP66 SELV

Specification

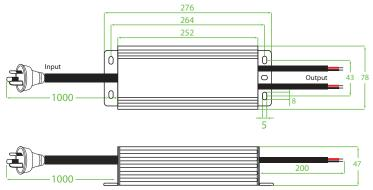


Model		PDV-320-12
Output	DC voltage	12V
	Output frequency	20kHz
	Voltage tolerance	±0.5V (see Note 2.)
	Rated current	26.6A
	Rated power	320W
Input	Voltage range	200-240VAC
	Frequency range	47~63HZ
	Power factor	$PF \ge 0.97/200VAC \ PF \ge 0.97/230VAC \ PF \ge 0.97/240VAC \ (Full loading)$
	Full load efficiency (Typ.)	89%
	AC current (Max.)	2.2A
	Leakage current	<0.50mA
	Inrush current	Cold Start 102A (twidth = 390us measured at 50% Ipeak) at 230 VAC
	MAX. No. of drivers on 16A Circuit breaker	1 units (circuit breaker of type B) / 2 units (circuit breaker of type C) at 230VAC
Protection	Short circuit	Hiccup mode, re-power on to recover after fault condition removed
	Over loading (Note 4.)	≤120% Hiccup mode, recovers automatically after fault condition is removed
	Over temperature	\leq 100°C \pm 10°C shut down o/p voltage, automatically recover after the temperature drops.
Environment	Working TEMP.	-40~+60°C (refer to de-rating curve)
	Working humidity	20~95%RH, non-condensing
	Storage TEMP., humidity	-40~+80°C,10-95%RH non-condensing
	TEMP. coefficient	±0.03%/°C (0~50°C)
	Vibration	10-500Hz, 5G 12min./1 cycle, period for 72min, each along X, Y, Z axes
Safety & EMC	Safety standards	EN61347-1 EN61347-2-13
	Withstand voltage	I/P-O/P:3.75KVAC I/P-FG:1.5KVAC O/P-FG:0.5KVAC
	Isolation resistance	I/P-O/P I/P-FG O/P-FG:100MΩ/500VDC/25°C/70%RH
	EMC emissions (Note 3.)	EN55015, EN61000-3-2, EN61000-3-3 & AS CISPR 15:2017 CISPR 16-2-3
	EMC immunity	EN61000-4-2,3,4,5,6 ,11, EN61547
Others	Net. weight	1.65kg
	Size	276*78*47mm(L*W*H)
	Packing	390*310*185 10PCS /CTN
Notes	 All parameters NOT specially mentioned are measured at 230VAC input, rated load and 25°C of ambient temperature. Tolerance: Includes set up tolerance, line regulation and load regulation. The LED driver is considered as a component that is operated in conjunction with final equipment. EMC performance could be affected by the complete installation. Original equipment manufacturers may need to conduct additional EMC testing and certification on the final equipment. Loading range from 10% to 100%. Specifications are subject to change without prior notice. Contact your supplier to confirm any critical parameters. 	

Dimming Operation

- Dimming is with installing a leading edge, or trailing edge dimmer across the AC input.
- Compatible with most leading edge and trailing edge dimmers. Australian compatibility table available on request.
- It is recommended that a dimmer, with a power rating three times higher than that of the rated output of the LED driver is used.

PDV-320-12



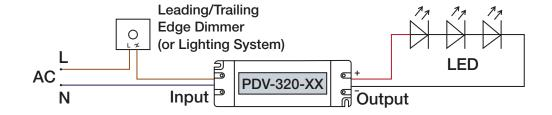
Mechanical Specification

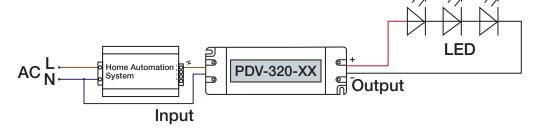
- Output cable type: Rubber SJTW 14AWG 2*2.08mm²
- Connect LED to LED driver via the output cable: Red output(V+) Positive, Black output (V-) negative.
- Incorrect wiring could result in damage to the LED driver, which is not covered by the warranty.
- Contact your supplier with specific input, or output configuration request.

Connection Diagram

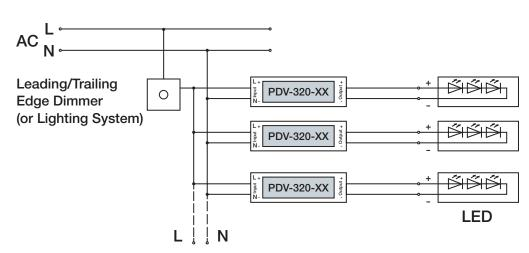


Single Driver Connection Diagram

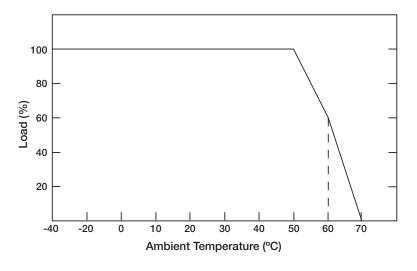




Multiple Drivers Connection Diagram



De-rating Curve



If being used in higher ambient temperatures, ensure the load on the LED driver is de-rated in accordance with this chart. Failure to do so could lead to a premature failure, which is not covered by the warranty.



Important

- 1) This LED driver should be installed by a qualified electrician.
- 2) Please make sure the LED driver is installed with adequate ventilation around it to allow for heat dissipation.
- 3) Ensure that all wiring is correct before testing in order to avoid damage to the LED driver, or the LEDs.