## 

HBTD8200V HBTD8200T Socket mounting: HBTD8200D HBTD8200S Fixture mounting: HBTD8200D/F HBTD8200V/F HBTD8200T/F HBTD8200S/F

## **Applications**

The freedom of wireless mesh networks configured by smartphone APP's considerably changes the approach to connected lighting controls. Hytronik has designed such lighting controls using Bluetooth 4 wireless mesh technology to support the functional demands of most commercial and domestic applications:

- Office / Commercial Lighting
- Domestic Homes

#### HBTD8200D(/F) DALI Digital Wireless Dimmer

Using the DALI protocol in 'broadcast' mode provides support for modern LED lighting fixtures. The built-in DALI power supply can support up to 50 lighting points with flicker-free operation when used with quality DALI LED drivers, such as the Hytronik Premium DALI range.

### HBTD8200V(/F) 1-10V Analogue Wireless Dimmer

This version is provided to support the use of 1-10V analogue dimmable lighting fixtures which are still widely used in LED lighting controls today. This model also features a relay capable of switching 300VA and can be used as a simple 'wireless switch' if dimming is not required.

### HBTD8200T(/F) 150W Trailing Edge Wireless Dimmer

The device adds intelligent control to most domestic lamps which are designed to be dimmed using traditional trailing edge triac dimmers, this version is suitable for retro-fit or new-build / refurbishment projects.

### HBTD8200S(/F) 300VA On/off Wireless Switch

Designed for cost-effective intelligent control of fixed output luminaires, however this versatile device maybe used to add automation to any appliance which requires simple mains control.

All models support 2 manual retractive (non-latching) switch inputs to provide manual operation of the lighting. The free to download and use App provides the user with automated control functions as well as the ability to set up the points in logical groups to create scenes.

#### Features

100mA broadcast DALI output (DT8) for up to 50 LED drivers per node.

1-10V output control option - also can be used for on/off relay control

150VA trailing edge output version.

Free smartphone (iOS and Andriod) App for set-up and comissioning:

Scene control

Holiday mode

Scheduling

Bio-alarm

Astro timer

Push switch configuration: recall scene / external motion sensor compatible

2-input Switch-Dim with synchronisation for simple manual over-ride

Short circuit protection Over-load protection

Permanent settings memory, protected against loss of power

5 Year, 50,000hr warranty



























Socket mounting

Fixture mounting

DALI / 1-10V Version





Socket mounting

Fixture mounting

Trailing Edge / On-off Version

Free smartphone App for set-up and commissioning







Compatible with iOS 9.0 or later

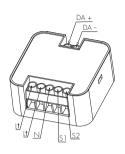


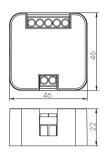
Compatible with Android 5.0 or later

# Dimensions and Terminals

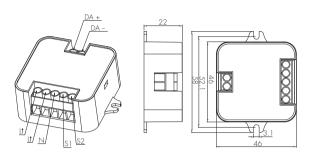
## DALI Version

Socket mounting HBTD8200D



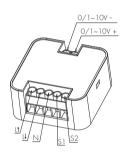


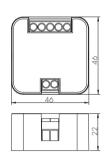
Fixture mounting HBTD8200D/F



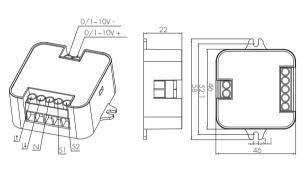
### 1-10V Version

Socket mounting HBTD8200V





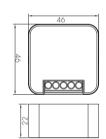
Fixture mounting HBTD8200V/F



## Trailing Edge Version

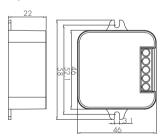
Socket mounting HBTD8200T





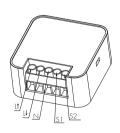
Fixture mounting HBTD8200T/F

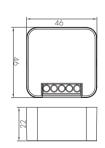




## On/off Version

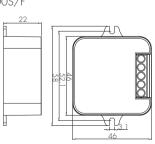
Socket mounting HBTD8200S





Fixture mounting HBTD8200S/F



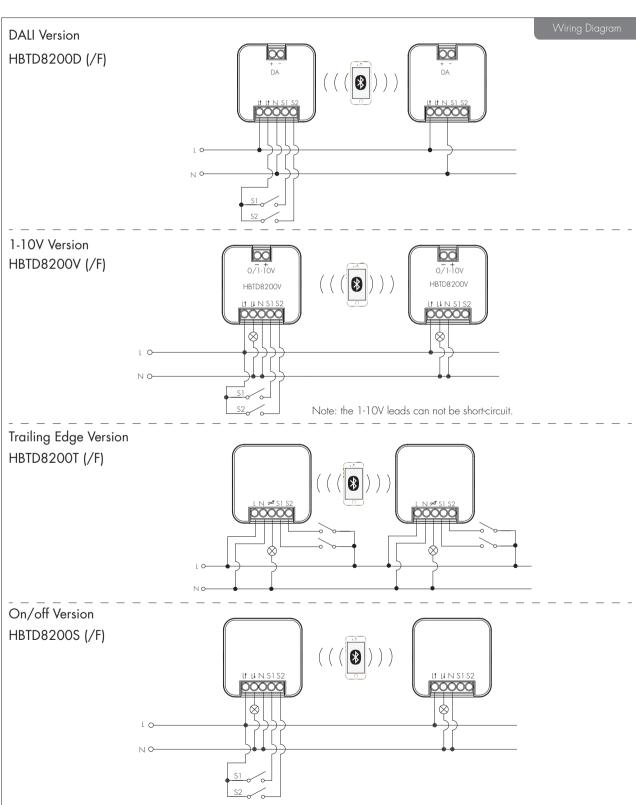


## Wire Preparation





To make or release the wire from the terminal, use a screwdriver to push down the button.



## Technical Data For Transceiver Node (Common Data)

Bluetooth Transceiver	
Operation frequency	2.4 GHz - 2.483 GHz
Transmission power	7 dBm
Range (Typical indoor)	15~30m
Protocol	<b>₿Bluetooth</b> ® 4 Wireless Mesh

Safety and EMC (Common Data)		
EMC standard (EMC)	EN55015, EN61547 EN62479, EN61000	
Safety standard (LVD)	IEC/EN 61058, AS/NZS 61058	
Radio Equipment (RED)	EN300 328, EN301 489, EN62479	
Certification	Semko, CB, CE , EMC, RED, RCM	

Input/Output Characteristics		
Mains voltage	220~240VAC 50/60Hz	
Stand-by power	<0.5W	
Load ratings: HBTD8200V (/F) HBTD8200D (/F) HBTD8200T (/F) HBTD8200S (/F)	300VA (capacitive), 400W (resistive) 100mA, 16VDC (max. 50 devices) 1-150VA (Capacitive) / 1-150W (Resistive) 300VA (Capacitive) / 400W (Resistive)	

Environment	
Operation temperature	Ta: -20°C ~ +50°C
Case temperature (Max.)	Tc: +75°C
Storage temperature	-20°C ~ 50°C
Relative humidity	20 ~ 90%
IP rating	IP20
Insulation	Class II

### Placement Guide and Typical Range

### Network Considerations:

The recommended maximum distance between dimmers is 15m - 30m. Please be aware that building materials such as concrete and sheet steel will effect the range achievable when installed.

Other forms of interference which may affect the range include WiFi routers, microwave ovens and other such sources which emit strong signals should be taken into consideration when installing.

Concrete walls

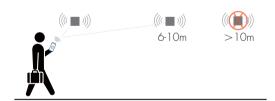
Metals, and other building materials will reduce the range

 $\underline{\mathbb{A}}$  Strong signal sources such as WiFi routers and microwave ovens will affect the range

The smart device with the App installed will have a typical range of 10m, but varies from device to device. During commissioning, the installer will need to be in range of the devices when searching for devices to add to the network.

Once the devices have been added to the network via the App, the devices will start communicating within the wireless mesh. This means that once the network is complete, all devices are accessible from the smart device when in a 10m range of a single point.





#### Hardware Features

### Manual Override (S1 & S2 terminals)

The Switch-Dim terminal reserves the access of manual override function for the end-user to switch on/off, or adjust the light level by push-switch. Furthermore, by using the binding option in the App, entire groups of fixtures may be wirelessly controlled by a single switch. Please refer to the App user guide for further information.

- \* Short Push (<1s): permanent on/off function; can also be configured to recall scene selection.
- \* Long Push (>1s): Brightness level adjustment or color tuning (color tuning for DALI version only).
- \* Long Push (>1s) for HBTD8200S (/F) only:
  - 1. Previous state: ON -> long push -> ON
    Previous state: OFF -> long push -> ON
  - 2. When binding with Hytronik other bluetooth devices, the lights bound will be dimmed and colour tuning.

#### Notes:

- 1) Both the adjustment on App and push switch can overwrite each other, the last adjustment remains in memory.
- 2) The switch functions are configured in the App.
- 3) The S1 & S2 terminals may be left unconnected if no manual control is required.